## MAPLEWOOD PARK USER SURVEY RESULTS

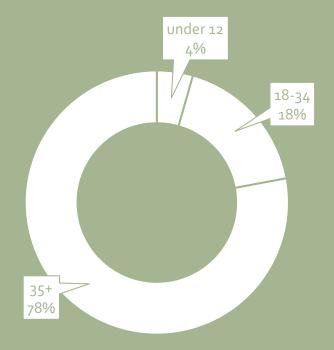
Survey Period: March 16 - 30, 2020



BREC conducted an online public survey from March 16 through March 30, 2020.

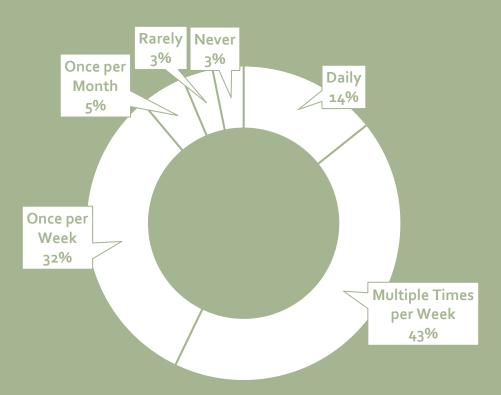
The charts that follow show characteristics of users of Maplewood Park and will provide BREC staff with valuable information in terms of how the park is currently used.

Of the 68 people who participated in the online survey for Maplewood Park, 53 of them were 35 years and older, 12 were between 18-34, 5 were between 12-17, and 3 were under 12 years of age.

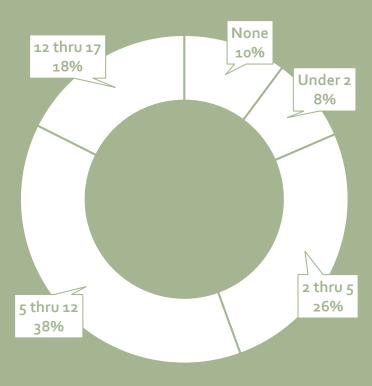


Age Profile of Survey Respondents

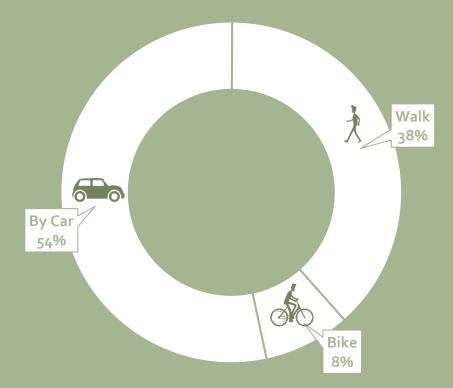
## How often do you currently visit Maplewood Park?



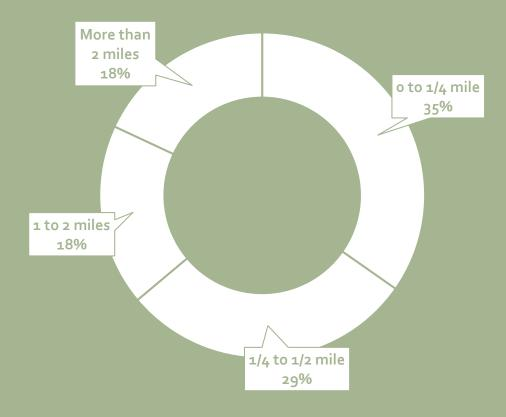
Please select the age range(s) of the children in your household.



How do you get to the park?



How far do you travel to get to the park?



## Proposed amenities that you think should be prioritized:



Adult Fitness Equipment (55)



Additional Seating (36)



Inclusive Playground (34)



Drinking Fountain (27)



Rectangular Shade Sails (24)



More Varied Playground (23)



Shade Trees (20)



Integral Playground Shade (18)



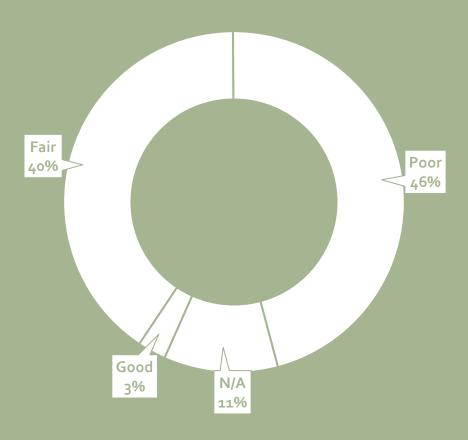
Nature-themed Playground (17)



Triangular Shade Sails (15)

\*When taking the survey, respondents chose 4 amenities to be prioritized. Values in parentheses indicate the number of times that amenity was selected.

Please rate conditions of the current play equipment.



## Sampling of Additional Comments and Suggestions:

- A safe environment for all; on-site management; rental facility for events; walking trail.
- A sidewalk for walking would be nice.
- Basketball and outdoor track.
- Bigger walking/running track around the park.
- Needs a dog play area.